

Township of Huron-Kinloss 21 Queen Street P.O. Box 130 Ripley, ON NOG 2R0 Canada

To Whom It May Concern:

Brim Lack

The following election results are certified by Simply Voting to have been securely processed and accurately tabulated by our independently managed service.

Respectfully yours,

Brian Lack President

Simply Voting Inc.

Results - 2022 Municipal and School Board Elections

Start: 2022-10-17 08:30:00 America/Toronto **End:** 2022-10-24 20:00:00 America/Toronto

Turnout: 3028 (40.9%) of 7407 electors voted in this ballot.

Note: 9 electors declined their ballot; they are included in the turnout.

Mayor

Option	Votes
Don MURRAY	1650 (55.5%)
Angela THOMPKINS	1248 (42.0%)
Roxy BERGMAN	73 (2.5%)
VOTER SUMMARY	
Total	3019
Abstain	48 (1.6%)

Deputy Mayor

Option	Votes
James HANNA	1914 (66.7%)
Perry ELLIOTT	956 (33.3%)
VOTER SUMMARY	
Total	3019
Abstain	149 (4.9%)

Councillor

Option	Votes
Carl SLOETJES	1793 (15.6%)
Ed MCGUGAN	1726 (15.0%)
Scott GIBSON	1691 (14.7%)
Shari FLETT	1541 (13.4%)
Larry ALLISON	1528 (13.3%)
Lillian ABBOTT	1466 (12.7%)
Brian MACEACHERN	1052 (9.1%)
Alan Stanley CHURCH	715 (6.2%)
VOTER SUMMARY	
Total	3019
Abstain	91 (3.0%)

Bluewater District School Board Trustee

Option	Votes
Jan JOHNSTONE	1757 (72.6%)
Ray RICHARDS	664 (27.4%)
VOTER SUMMARY	
Total	2782
Abstain	361 (13.0%)

Bruce Grey Catholic School Board Trustee

Option	Votes
Lori DI CASTRI	129 (65.8%)
Allan KEMPERT	67 (34.2%)
VOTER SUMMARY	
Total	207
Abstain	11 (5.3%)

Conseil scolaire Viamonde Trustee

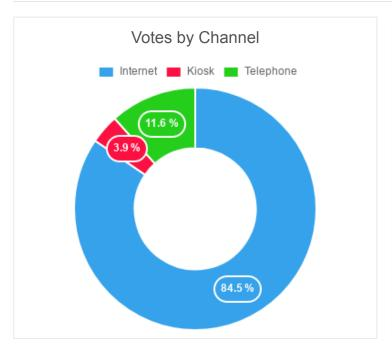
Option	Votes
Saveria CARUSO	2 (66.7%)
Eric LAPOINTE	1 (33.3%)
VOTER SUMMARY	
Total	3
Abstain	0 (0.0%)

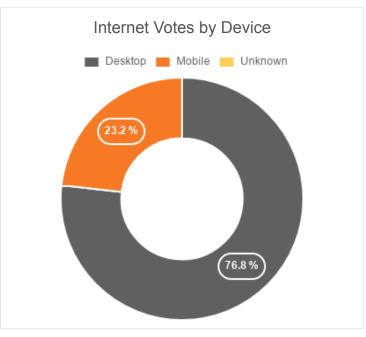
Conseil scolaire catholique Providence Trustee

Option	Votes
Meghan REALE	2 (66.7%)
Sylvie BARBEAU-CHMIELEWSKI	1 (33.3%)
VOTER SUMMARY	
Total	3
Abstain	0 (0.0%)

Turnout by Channel and Device Statistics

Statistics	Quantity	%
Number of eligible electors	7407	
Voter participation	3028	40.9
Total voters who voted by Internet	2560	84.5
Total voters who voted by Kiosk	118	3.9
Total voters who voted by Telephone	350	11.6
Internet / Kiosk vote by device type: desktop	2057	76.8
Internet / Kiosk vote by device type: mobile	621	23.2
Internet / Kiosk vote by device type: unknown	0	0.0



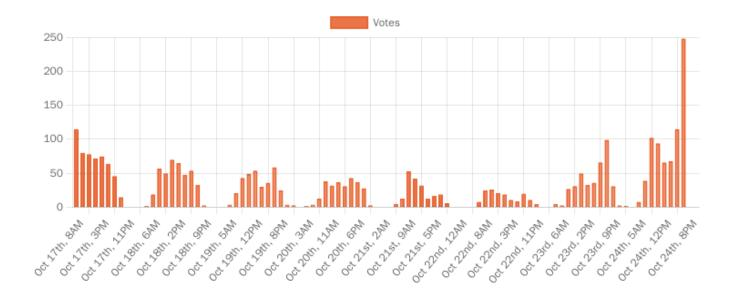


Turnout by Age

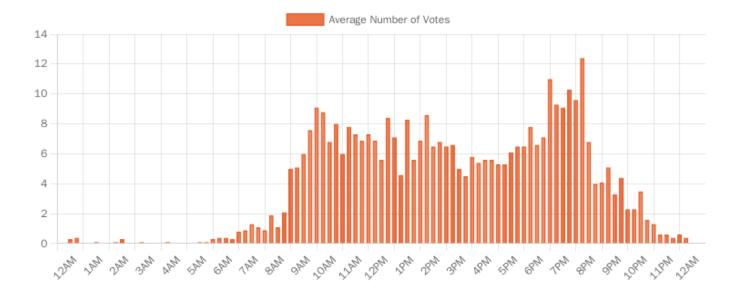
Age Range	Electors	Voted	% Voted
18-24	250	78	31.2
25-34	722	179	24.8
35-44	968	274	28.3
45-54	966	322	33.3
55-64	1683	728	43.3
65-74	1676	893	53.3
75-84	843	456	54.1
85+	260	98	37.7
Unknown	39	0	0.0

Turnout Charts

Cumulative Turnout



Average Turnout



Undervote Statistics

(i) Below are questions for which voters were able to select more than one candidate. An undervote occurs when the number of candidates selected by a voter for a given question is less than the maximum number allowed for that question.

Question	Complete Votes	Undervotes	Abstains
Councillor	1519	1409	91